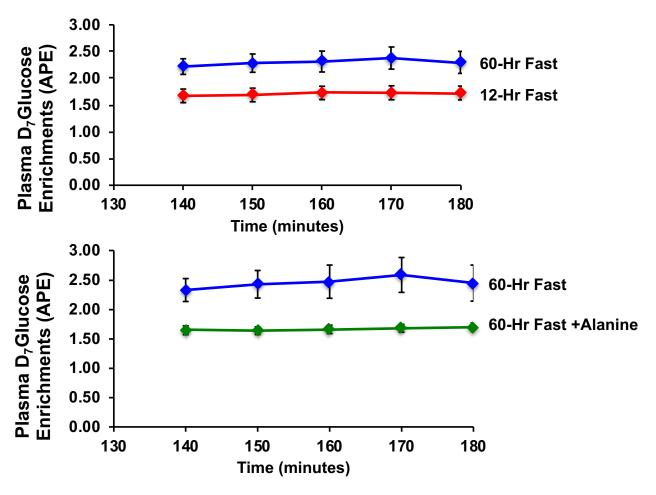
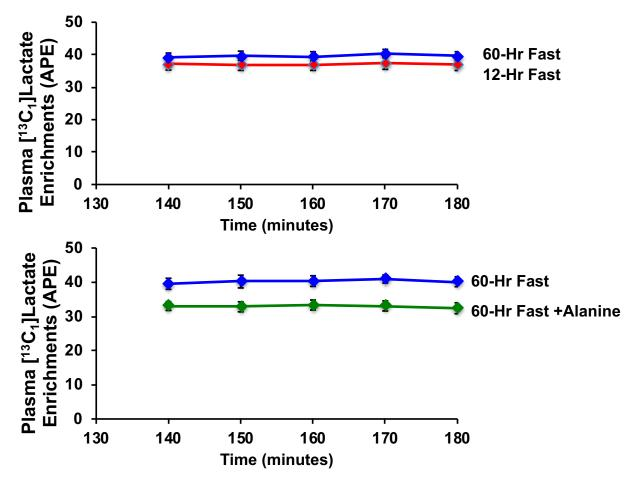
Supplemental Figure 1



Steady-state plasma D₇ glucose enrichments during PINTA

- A) Plasma enrichments of D_7 -glucose in healthy volunteers (n=15) after a 12-h and a 60-h fast.
- B) Plasma enrichments of D_7 -glucose in a subgroup of healthy volunteers (n=9) after a 60-h fast and a 60-h fast with alanine supplementation.

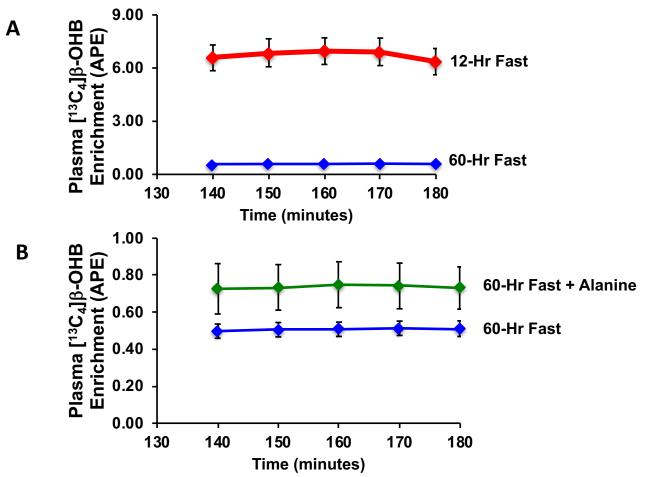
Supplemental Figure 2



Steady-state plasma [13C₁]lactate enrichments during PINTA

- A) Plasma enrichments of $[^{13}C_1]$ lactate in healthy volunteers (n=15) after a 12-h and a 60-h fast.
- B) Plasma enrichments of $[^{13}C_1]$ lactate in a subgroup of healthy volunteers (n=9) after a 60-h and a 60-h fast with alanine supplementation.

Supplemental Figure 3



Steady-state plasma [$^{13}C_4$] β -OHB enrichments during PINTA

- A) Plasma enrichments of $[^{13}C_4]\beta$ -OHB in healthy volunteers (n=15) after a 12-h and a 60-h fast.
- B) Plasma enrichments of $[^{13}C_4]\beta$ -OHB in a subgroup of healthy volunteers (n=9) after a 60-h and a 60-h fast with alanine supplementation.